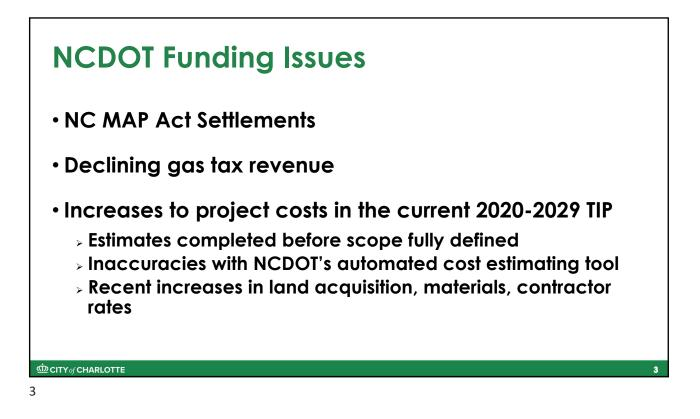


NC State Transportation Improvement Program (TIP)

- Federal law requires minimum 4-year capital program
- NCDOT has a 10-year capital improvement program
- 2020-2029 TIP currently adopted
 - > First 6 years are committed
 - > Latter 4 years are developmental

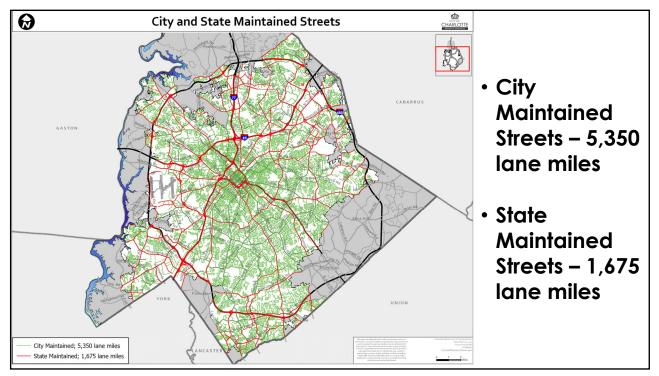


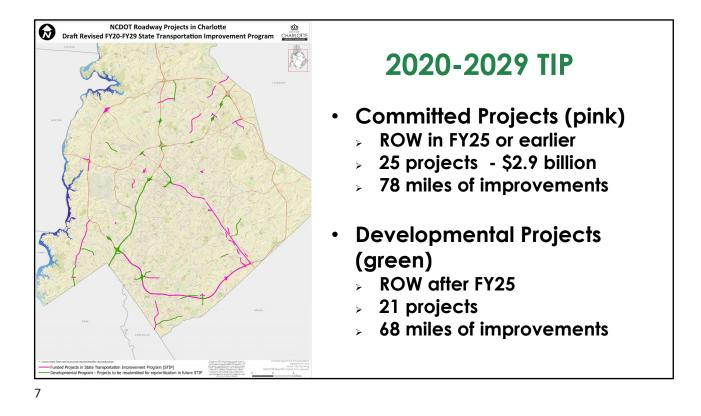
Statewide Mobility	Pogi	Regional Impact		Division Needs			
Statewide Hobility	Regional impact				Division needs		
Available Programming Status		Available Funding	Programming Status	Division	Available Funding	Programming Status	
\$8.7B \$4.70B Over	A (D1 & D4)	\$542.0M	\$325.8M Over	1	\$466M	\$188.2M Over	
	B (D2 & D3)	\$787.1M	\$525.9M Over	2	\$466M	\$266.9M Over	
	C (D5 & D6)	\$1.44B	\$627.6M Over	3	\$466M	\$33.9M Over	
	D (D7 & D9)	\$1.08B	\$635.9M Over	4	\$466M	\$88.6M Under	
	E (D8 & D10)	\$1.35B	\$1.05B Over	5	\$466M	\$281.0M Over	
\$22 B budgeted	F (D11 & D12)	\$721.7M	\$578.5M Over	6	\$466M	\$71.8M Over	
\$11 B Over-Budget	G (D13 & D14)	\$560.8M	\$1.07B Over	7	\$466M	\$42.1M Over	
the percendanger	REG Total: \$4.81B			8	\$466M	\$177.1M Over	
				9	\$466M	S65 5M Over	
				10	\$466M	\$146.7M Over	
Available funding based on 2024-2033 timeframe				11	\$466M	\$94.5M Over	
					\$466M	\$253.2M Over	
As of October 19, 2021. Available Funding reflects accountin	ng for 3% inflation. Programming Status Amounts are			13	\$466M	\$368.9M Over	
compared to 100% of budget.				14	\$466M	\$181.6M Over	

NCDOT 2024-2033 TIP Development Process



- \$11B shortfall means committed projects will become unfunded
- NCDOT formed Work Group to develop framework for 2024-2033 TIP
- Anticipate more details on project impacts/schedule early summer 2022





Charlotte Regional Transportation Planning Organization (CRTPO) Discretionary Funding



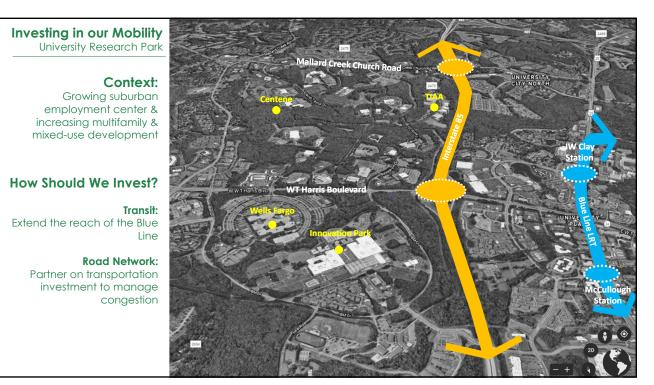
- Funding comes directly to CRTPO from FHWA
- CRTPO receives approximately \$20M-\$30M each year
- 13 projects within Charlotte funded by discretionary funding (~\$65M)
- North Bridge \$38M
 \$13M discretionary, \$25M local

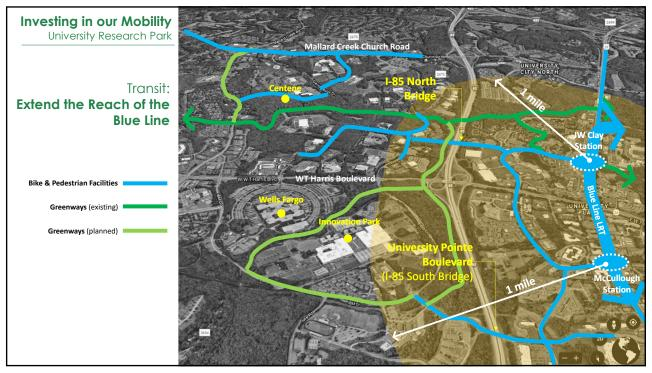
CITY of CHARLOTTE

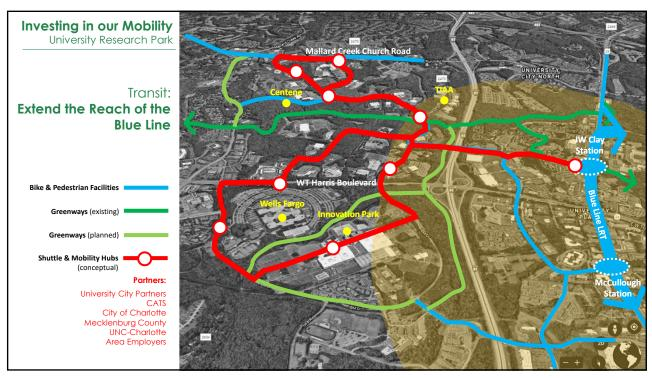


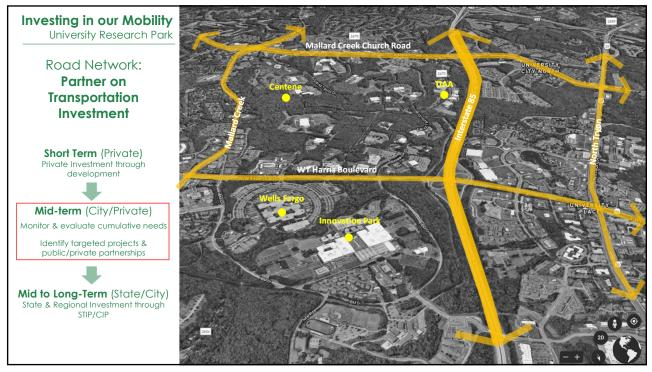
Investing in Our Mobility

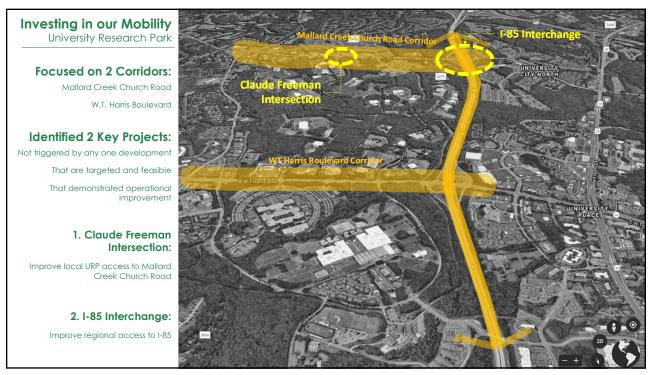
On-Going Initiatives & Strategies in University Research Park



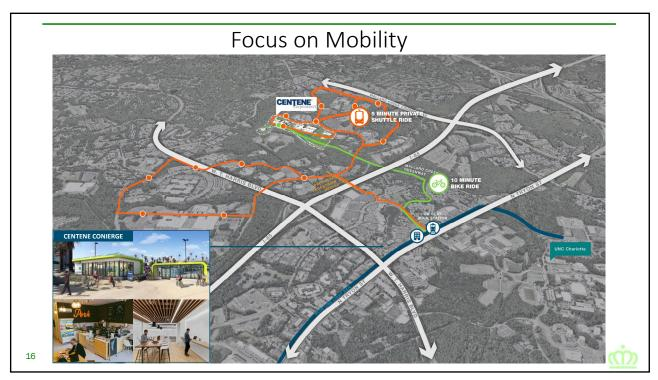


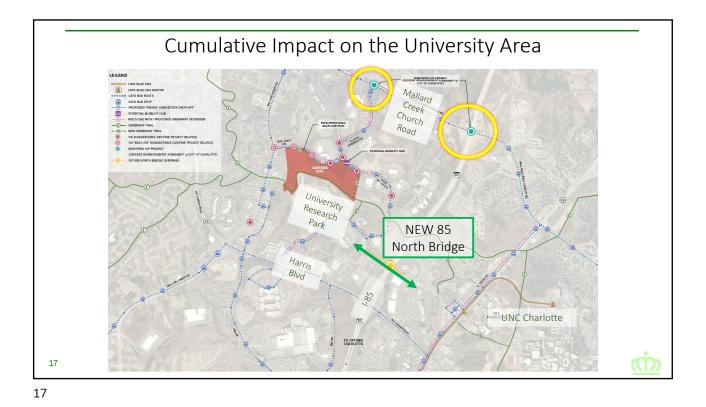


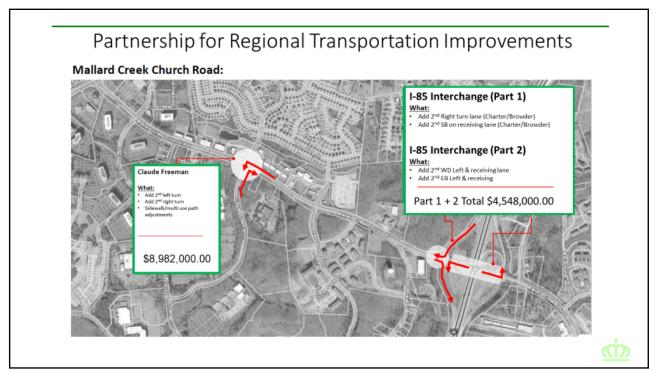












		Funding Sources		
Improvement	Project Cost	CIP	Private	
Claude Freeman Drive	\$8.9M	\$6.5M	\$2.4M	
I-85 Interchange	\$4.548M		\$4.548M	
Total	\$13.448M	\$6.5M	\$6.948M	

